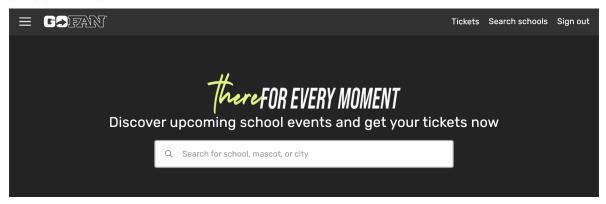
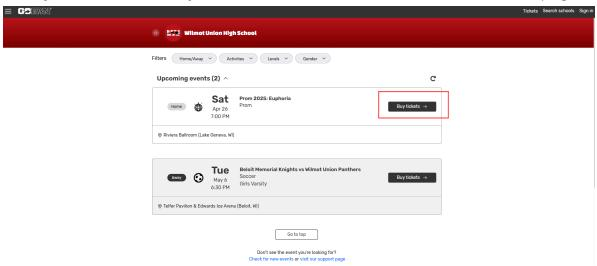
## **How to Buy Prom Tickets**

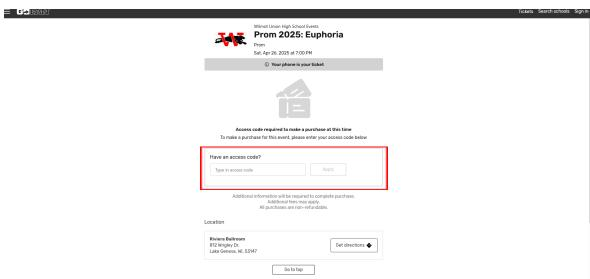
From the main page of the mobile app or <u>GoFan.co</u>, you can search for events by the school name.



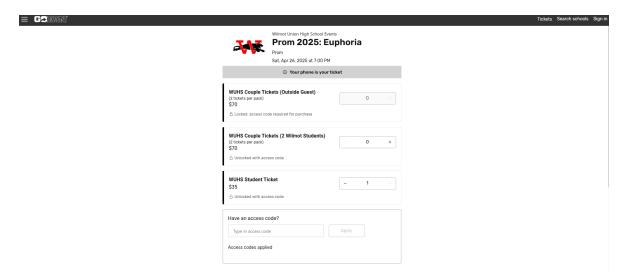
Once you select a school, you can view all events from the school's GoFan page.



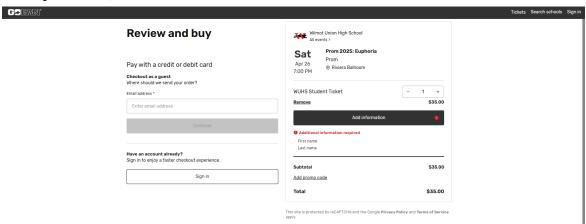
Next, choose **Buy Tickets** and enter the <u>Access Code</u> (student ID number or guest access code). Click **Add to cart** to continue.



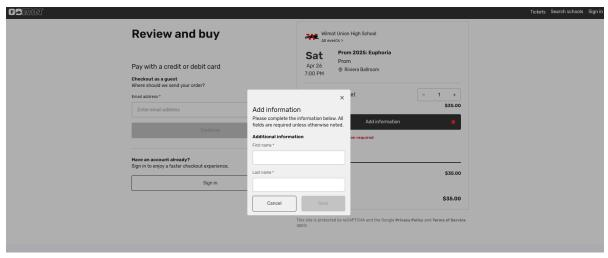
After applying the correct access code, the registration will unlock and you'll be able to select a ticket.



## From your cart, click Checkout.



You may be required to enter additional information to purchase your tickets, as determined by the managing schoolClicking on **Add Information** will open a pop-up. Click **Save** when all required fields are entered.



If you aren't already logged into your GoFan account, you'll be required to enter your email address to check out as a guest.

